

Procurement Service Level Agreement (SLA) Analysis

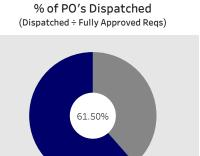
Reporting Month: July

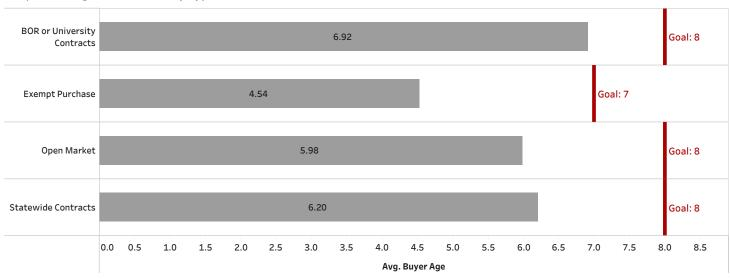
Req Number

Department All Supplier All Month July

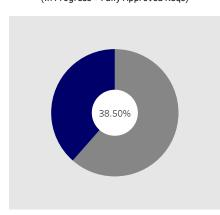
Fully Approved Reqs		Reqs In Progress		Reqs with PO Dispatched		Reqs Meeting SLA Goal		Avg. Days to Completion	Avg. Days +/- SLA Goal
Current	Total	Current	Total	Current	Total	Current	Total	Total	Total
200	200	77	77	123	123	102	102	6.2	O -1.7

Requisition Age and SLA Goal by Type





% of Reqs In Progress (In Progress ÷ Fully Approved Reqs)



Approved Requisitions by Month

