

Procurement Service Level Agreement (SLA) Analysis

Reporting Month: June

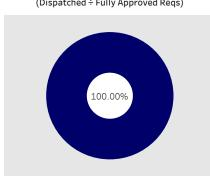
Req Number

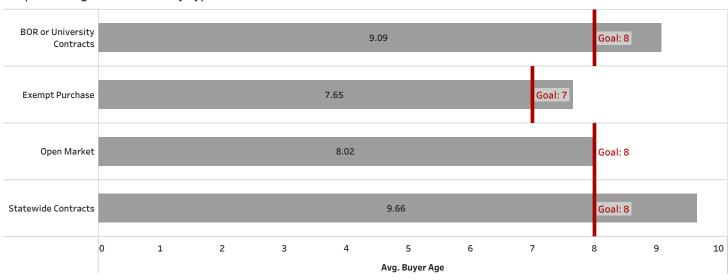
Department All Supplier All Month June

Fully <i>i</i>	Fully Approved Reqs			Reqs In Progress			Reqs with PO Dispatched			leeting SI	_A Goal	Avg. Days to Completion	Avg. Days +/- SLA Goal
Current	Prior	Total	Current	Prior	Total	Current	Prior	Total	Current	Prior	Total	Total	Total
343	128	471	0	0	0	343	128	471	203	64	267	8.9	(5) 1.0

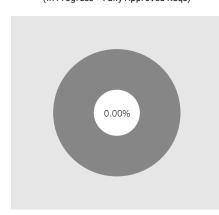
Requisition Age and SLA Goal by Type

% of PO's Dispatched (Dispatched ÷ Fully Approved Reqs)





% of Reqs In Progress (In Progress ÷ Fully Approved Reqs)



Approved Requisitions by Month

