畿	KENNESAW STATE UNIVERSITY OFFICE OF FISCAL SERVICES
---	---

Procurement Service Level Agreement (SLA) Analysis

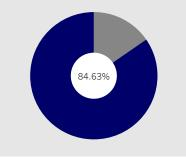
Reporting Month: May

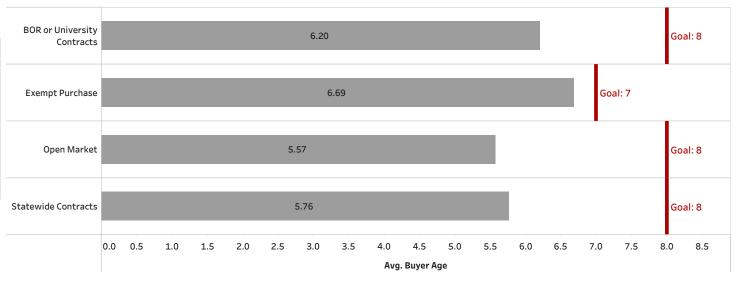
Req Number	Department	Supplier	Month
All	All	All	May

Fully Approved Reqs		Reqs In Progress		Reqs with PO Dispatched		Reqs Meeting SLA Goal			Avg. Days to Completion	Avg. Days +/- SLA Goal			
Current	Prior	Total	Current	Prior	Total	Current	Prior	Total	Current	Prior	Total	Total	Total
698	148	846	127	3	130	571	145	716	539	45	584	6.0	-1.9

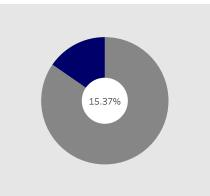
Requisition Age and SLA Goal by Type

% of PO's Dispatched (Dispatched ÷ Fully Approved Reqs)





% of Reqs In Progress (In Progress ÷ Fully Approved Reqs)



Approved Requisitions by Month

