

Procurement Service Level Agreement (SLA) Analysis

Month

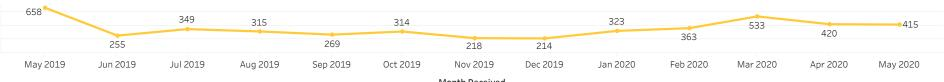
May

Fiscal Year 2020

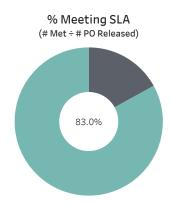
Total Number of Reqs			Reqs In Progress			Regs with PO Dispatched			Reqs Meeting SLA Goal			Avg. Days to Completion	Avg. Days +/- SLA Goal
Current	Prior	Total	Current	Prior	Total	Current	Prior	Total	Current	Prior	Total	Total	Total
415	75	490	120	5	125	295	70	365	277	26	303	6.8	() -1.2

12-Month SLA Trend

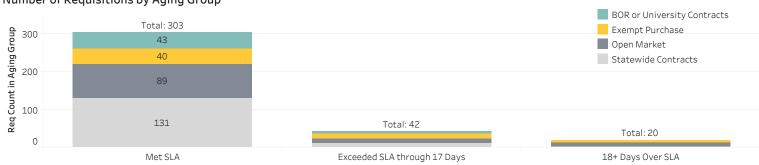
Requisitions That Fall Under SLA - Received by Month



Month Received



Number of Requisitions by Aging Group



Daily Procurement Workload

All Requisition Types Received and POs Released

