



Creating a Guest Account and Adding a Dependent

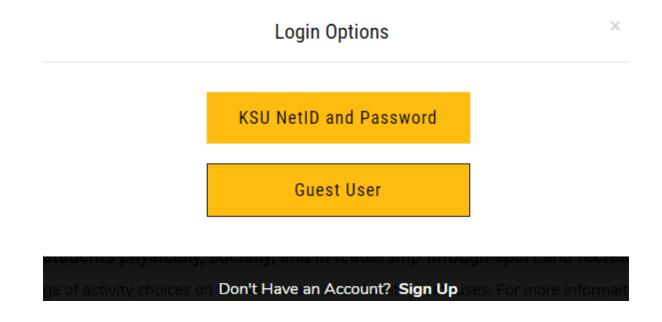
1. In an internet browser, visit https://mysportsrec.kennesaw.edu



2. If you are a guest, click **Sign Up** at the top right corner of the screen. If you already have an account, **Log In**



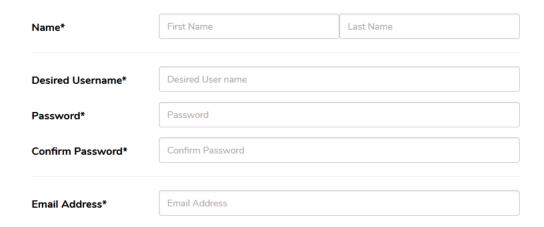
3. For KSU students, faculty and staff, click the top yellow button **KSU NetID and Password** to log in with your Net ID and password.



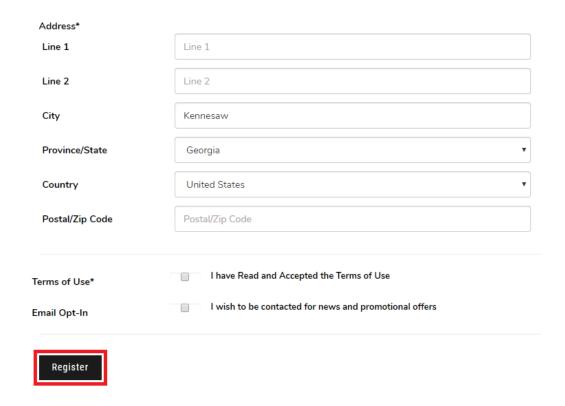
4. For guests click **Sign Up** to create a new user account.

Register

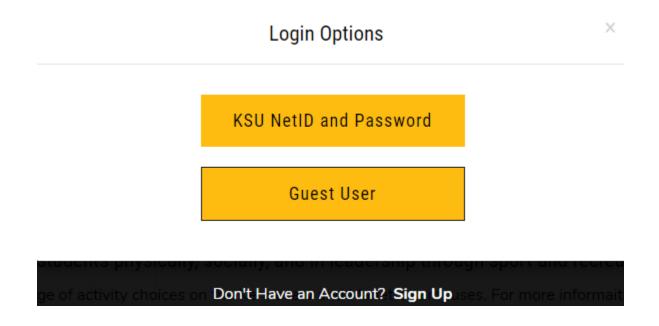
Create a new user account




5. Click **Register** to complete the form.



- 6. You will receive an email confirmation to from sports recreation@kennesaw.edu to activate your account.
- 7. When you activate your account, you will be prompted to log in. Click the bottom yellow button **Guest User** to log in.



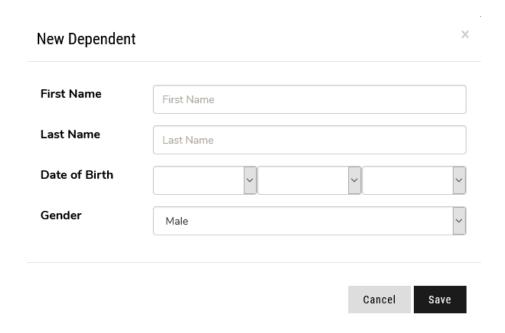
- 8. Before registering your child online for programs, add your child as "Dependents" under your account.
- 9. Click on your account ID in the top right corner and select **Profile**.



10. Scroll down to the bottom of the page to the Dependents section. Click Add a new Dependent.



11. Complete the fields provided and Save.



12. Your child should now be added as a dependent. You can add additional dependents to register additional children if needed.

Dependents	First Name	Last Name	Date of Birth	Gender
	John	Smith	01/01/2017	Male
	Add a new Dependent			

13. When registering a program for your child, make sure the registration is in the name of your child and not in the parent/guardian name.

